











000

DE

DEMCO



Doing Our Best to Provide You the Best www.demco-products.com • 1.800.543.3626





Easier, faster unload...stockpile, dump in tight spaces or wind-row the load. Demco Side Dumps unload from either side

Superior handling... because even large loads fit into a lowprofile Demco Side Dump

REDUCE DRIVER FATIGUE AND JOB SITE ACCIDENTS WHILE MAXIMIZING YOUR PAYLOAD

Demco Side Dump trailers give you superior handling and stability, which reduces driver fatigue and accidents such as roll-overs- even at maximum payload! With the lowest center of gravity in the industry - the bottom of the tub actually sits inside and below the top of the chassis frame rails!, Demco Side Dump Trailers are your #1 choice for safety and productivity.





THE CORROSION SOLUTION

CORSOL® corrosion solutions are the result of PRP® Industries' METAL POLYMERIZATION® process. The result is a field-proven corrosion solution that prevents the devastating effects of undercutting and blistering on Demco's steel products.



FIELD-PROVEN TESTING Washington State Department of Transportation is particularly hard on its snow removal equipment. Exposure to months of harsh conditions and corrosive road salt while operating in mountainous regions is why we chose their equipment to field test CORSOL[®] corrosion solutions. The two salt spreader trucks shown below were brand new in 2008 and have since operated continuously out of the same facility.

* Limited color selection

FEATURES

TUB

- 3 integrated tub pivot points with greaseless pivot bearings
- Tub dump direction controlled from two places on the left side - no need to walk all around the trailer to change dump direction
- Tub dump direction indicators visible in truck mirrors
- Rubber EdgeFlex fenders with bolt-on mounts easily replace damaged fender parts
- Large Single GRail on Tub lighter and stronger than two rail systems
- 1/4" FLX-500 Domex Rounded Vee Tub with original FlexCorner[®] design
- Standard Colors: Black, White, & Gray (Custom colors available)
- Tub drains standard
- High capacity mounts standard on passenger side

CHASSIS

- 20" deep twin "I" beam chassis with 3/8" fifth wheel plate
- Holland Atlas 55 Landing Gear w/ 2 speed gear box
- Holland CBX 23,000 lb, 5-3/4" OD axle
- Haldex 2S1M ABS system
- Brakes: Drum Brakes standard (Disc Brakes optional)
- Suspensions: SAF-Holland CBX23-245 Air Suspension w/Integrated Axles (Watson-Chalin lift and steer axles on Quint, Quad, and Trains)
- Wheel & Tire Options: 11R22.5 or 11R24.5 on Steel or Aluminum Rim, 385/65R22.5 Super Singles on Aluminum Rim (Other sizes available upon request)
- Hydraulic System: 3000 psi rated 3/4 Hoses, Fittings, Flow Divider, and Relief Valve. Trailer Mounted Electric Over Hydraulic Control Valve Available
- Twin 3000 psi rated 5" cylinders (Optional 6" cylinders available)
- Standard LED lights in enclosed boxes with sealed plugs
- Bolt-on Push/Lift block with Under Ride Bumper conform to Federal Motor Vehicle Safety Standards

OPTIONS





33" - 225"



Disc Brakes

TARPS







Air-Weigh Scale System

Dollies and Turntables Standard Model Variations Tongue lengths varying from



EOH Valve and Control Box



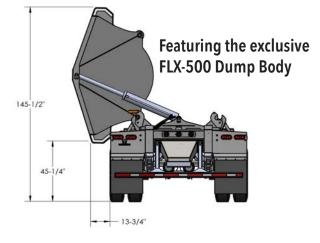
High Capacity Kit 34' Tub - 37 Cu. Yds., 37' Tub - 40 Cu. Yds.





Aero Electric Tarps

Roll Rite Electric Tarps







NOSE BOX



GREASE ZERKS 5th Wheel Plate and a safe and convenient way to grease the Hydraulic Cylinders



REMOTE **GREASE ZERKS** Access grease zerks without having to leave the ground



PIVOT MOUNTS 3 pivot points per side keeps your side dump stable and easy-to-use. Adjustable pivot mounts make certain the bushings ride on the saddle and are held together with a retaining bolt and bolts on each end



INSIDE OF TUB Open design for hauling and unloading

TUB EXTENSION

Optional tub extension for added load capacity



TUB SUPPORTS 3 outer tub supports to increase strength

G RAIL

G Rail design to support the tub wall with an added benefit of protecting your tarp when dumping

DEMCO

HEAVY DUTY LOAD

BEARING LANDING GEAR





MIDSHIP LIGHT





HOSE HANGER







6" CYLINDER



5" CYLINDER



BRAKE LINES Strategically located and color coded



TUB DRAINS





LIFT AXLE CONTROL VALVE ASSEMBLY



PUSH BLOCK • Bolt-on Push/Lift block with Under Ride Bumper conform to Federal Motor Vehicle Safety Standards



FLEXCORNER® DESIGN

The Trademarked FlexCorner® design allows for flexibility to maintain the structural integrity of the tub and eliminates cracking

TUB LATCH

Tub dump direction controlled from two places on the left side - no need to walk all around the trailer to change dump direction







DISC BRAKES



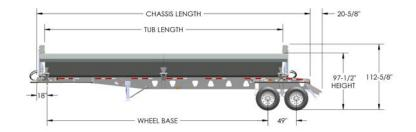
REAR STROBE LIGHTS For safety and visibility



FULL WIDTH MUDFLAPS Available on front and rear

TANDEM AXLE

Models:	35' (30' Tub), 40' (34' Tub)
Suspension:	Air Ride
Axle Spacing:	49"
Tub Volume:	30' - 20.1 cu. yd.
	34' - 22.7 cu. yd.



79"

- 20-5/8"

97-1/2" 112-5/8"

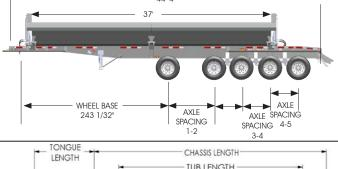
CHASSIS LENGTH **TRI AXLE** TUB LENGTH Models: 35', 40', 42', 44' 46' 47' Air Ride Suspension: Axle Spacing: 49" or 60" Tub Volume: 34' - 22.7 cu. yd. 37' - 24.5 cu. yd. WHEEL BASE 49" 49" 60" 60" CHASSIS LENGTH TUB LENGTH H 00 WHEEL BASE 417" 49" CHASSIS LENGTH 44'-4" QUAD AXLE -TUB LENGTH Models: 44', 47 Air Ride Suspension: 17 Axle Spacing: 49" - closed or open 0000 Tub Volume: 34' - 22.7 cu. yd. 37' - 24.5 cu. yd. AXLE WHEEL BASE SPACING AXLE SPACING-1 - 2 3-4 AXLE SPACING CHASSIS LENGTH 44'-4" QUINT AXLE Models: 44' (37' Tub) Air Ride Suspension: Axle Spacing: 49" \bigcirc \bigcirc Tub Volume: 24.5 cu. yd. WHEEL BASE AXLE 243 1/32" SPACING 1-2 3-4

PUP TRAILERS WITH TURNTABLES

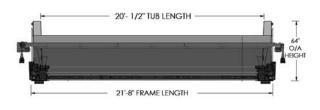
Models:	26' (20' Tub), 30' (24' Tub)
Suspension:	Air Ride
Tub Volume:	20' 13.5 cu. yd.
	24' 16 cu. vd.

TRUCK BOX SIDE DUMP

14', 15', 16', 17', 20' Models: Tub Volume: 14' 9.3 cu. yd. 15' 10 cu. yd. 16' 10.75 cu. yd. 17' 11.5 cu. yd. 20' 13.5 cu. yd.







TandemAxle

Model	Suspension	Chassis Length	Wheel Base	Axle Spacing	Tub Length	Tub Volume*	Optional 37' Tub
35' Tandem	Air Ride	35'-4"	324.5"	49"	30'-3"	20.1 cu. yd.	NA
40' Tandem	Air Ride	40'-5"	383"	49"	34'-3"	22.7 cu. yd.	NA

TriAxle							
Model	Suspension	Chassis Length	Wheel Base	Axle Spacing	Tub Length	Tub Volume*	Optional 37' Tub
35' Tri-Axle	Air Ride	35'-4"	324.5"	49"	30'-3"	20.1 cu. yd.	NA
40' Tri-Axle	Air Ride	40'-5"	383"	49"	34'-3"	22.7 cu. yd.	NA
42' Tri-Axle	Air Ride	42'-1"	404"	49"	34'-3"	22.7 cu. yd.	NA
44' Tri-Axle	Air Ride	44'-2"	428"	49"	34'-3"	22.7 cu. yd.	24.5 cu.yd.
44' Tri-Axle	Spread Air Ride	44'-2"	417"	60"	34'-3"	22.7 cu. yd.	24.5 cu.yd.
46' Tri-Axle	Air Ride Closed/ Open	45'-8"	377"	49" / 79"	34'-3"	22.7 cu. yd.	NA
47' Tri-Axle	Air Ride Closed/ Open	47'-2"	395"	49" / 79"	37'	NA	24.5 cu. yd.



QuadAxle

Model	Suspension	Chassis Length	Wheel Base	Axles 1-2	Axles 2-3	Axles 3-4	Volume* 34′ 3″ Tub	Optional 37' Tub
44' Quad Rear Lift	Air Ride	44'-4"	330"	49"	49"	49"	22.7 cu. yd.	24.5 cu.yd.
44' Quad Rear Lift Lift/Steer	Air Ride	44'-4"	335"	49"	49"	60"	22.7 cu. yd.	24.5 cu.yd.
47' Quad FL/RLS	Air Ride	47'-2'	395	49"	49"	60"	NA	24.5 cu. yd.

QuintAxle			
Model	Suspension	Chassis Length	Wheel Base
44' Quint	Air Ride	44'-4"	243 1/32"


* Water level capacity











Maximum Payload • Maximize Profit



Pup Trailers with Turntables

- 26' with 20' Tub 2 Axle Air Ride
- 30' with 24' Tub 4 Axle Air Ride



Truck Box Side Dump

Trains



- One Year Warranty on Manufactured Parts
- Dumps to Left or Right Side
- Quick Side-to-Side dump change
- 20 Second dump (30 sec. cycle) at 33 GPM Flow
- Roll-Rite tarp option available



- May require EOH Valve
- Complete sub frame assembly-complete with wiring and lights
- Trademarked FlexCorner® Design

Model	Bolt on Sub-frame	Dump Body	Tub Capacity	Cylinder Diameter
14'	15' 8 1⁄2"	14' FLX500	9.3 cu. yds.	5"
15'	16' 8 ½"	15' FLX500	10 cu. yds.	5"
16'	17' 8 ½"	16' FLX500	10.75 cu. yds.	5"
17'	18' 8 ½"	17' FLX500	11.5 cu. yds.	5"
20'	21' 8 1⁄2"	20' FLX500	13.5 cu. yds.	5"

Doing Our Best to Provide You the Best

4010 320th Street • Boyden, Iowa 51234 1.800.543.3626 www.demco-products.com

DEMCO